Northumberland



Northumberland Zoo Social Story





I will arrive at the zoo and be greeted by a member of staff in **red uniform**.

I have the option to pick up a **sensory bag.**This contains:



Drawstring Bag



Lanyard





Visual Card



I will look out for signs around the zoo about different zones









Noisy Animal

Social Distance







Busy



Smelly



Hot



Dark



Mood Chart



I can use a mood and sensory chart to express my feelings

I can ask for help to express my feelings with my staff or family.










I may become overstimulated during my day by the animals or my surroundings

But I can ask to leave!









I can go to the designated quiet areas for a break.



I can spend as long as I want here.





Some animals are in freeroaming enclosures.

I will:

• Be calm



• Be quiet



Give animals space (→ ↑ →)



Not touch the animals







Some paths are uneven.



Grey path (smooth) shows tarmacked paths.

Yellow path (uneven) shows tarplaining paths.

I will take care when walking around.







I might not see all the _animals at the zoo.



If this is the case, I will come back later.

Zookeepers wear the zoo logo:



Black Fleeces



Green Jumpers



Green Fleeces





Keepers might show me animals up close in the bird show.



Volunteers wear green high vis jackets.



I can eat my lunch in the cafe.






If it is too busy, I can move to a quieter area.



I can order food from the restaurant or I can eat my packed lunch.





Restaurant staff can provide menu symbols if needed.






There are multiple toilet facilities that I can use around the zoo.







If I have any questions about the zoo, I can ask any member of staff.



They are all there to help me